



CONTENT

1.	Intro	ductionduction	5
2.	Trac	ling procedures	6
	2.1.	Trading procedure Continuous Trading with Auctions	6
	2.1.	Trading procedure Auction	7
	2.2.	Trading procedure Continuous Auction	7
3.	Marl	ket Groups in Xetra® T7	8
	3.1.	Market Groups in equity market	8
	3.2.	Market Groups in bond market	9
	3.3.	Market Groups in structured products	. 11
4.	Trac	ling phases	. 13
	4.1.	Product- and instrument phases (states) in Continuous Trading with Auctions	. 13
	4.2.	Product- and instrument Phases (states) in Auction	. 16
	4.3.	Product- and instrument phases (states) in Continuous Auction	. 17
	4.4.	Further product- and instrument phases (states)	. 19
5.	Trac	ling calendar, Trading hours and Auction Plans	. 21
	5.1.	Trading calendar	. 21
	5.2.	Trading hours	. 21
	5.2.1.	Trading hours in equity market	. 21
	5.2.2.	Trading hours in bond market	. 22
	5.2.3.	Trading hours in structured products	. 22
	5.3.	Auction plans	. 23
	5.3.1.	Auction plans for equity market	. 23
	5.3.2.	Auction plans for bond market	. 24
	5.3.3.	Auction plans for structured products	. 26
6.	Vola	tility Interruption	. 28
	6.1.	Volatility corridors	. 28
	6.1.1.	Volatility corridors for equity market and Exchange Traded Funds	. 28
	6.1.2.	Volatility corridors for bond market	. 28
	6.1.3.	Volatility corridors for structured products excl. Exchange Traded Funds	. 29
	6.2.	Duration of Volatility Interruptions	. 29
	6.2.1.	Duration of the Volatility Interruption in equity market	. 29
	6.2.2.	Duration of the Volatility Interruption in bond market	. 30
	6.2.3.	Duration of the Volatility Interruption in structured products	. 31



7.	Pre-	Trade Controls	. 32
	7.1.	Price Collar Check	. 33
	7.2.	Maximum Order Volume	. 33
	7.3.	Maximum Order Value	. 33
8.	Orde	er-to-Trade Ratio (OTR)	. 34
	8.1.	Parameter for the number-based OTR	. 34
	8.2.	Parameter for the volume-based OTR	. 35
9.	Orde	ers	. 36
	9.1.	Minimum Order Sizes	. 36
	9.2.	Tick Size	. 37
	9.2.1.	Tick Size for equities and ETFs	. 37
	9.2.2.	Tick Size for bonds, certificates and warrants	. 38
	9.3.	Order Profiles	. 38
	9.3.1.	Order-Profile in equity market	. 38
	9.3.2.	Order-Profile in bond market	. 38
	9.3.3.	Order-Profile in structured products	. 39
	9.4.	Details about Order-Types	. 39
	9.4.1.	Stop Order in Continuous Trading with Auctions and Auction	. 39
	9.4.2.	Stop Order in Continuous Auction	40
	9.4.3.	Iceberg Order	40
10). Corp	porate actions – Treatment of orders	. 41
	10.1.	Corporate actions in equity market	. 41
	10.2.	Corporate actions in bond market	. 41
	10.3.	Corporate actions in structured products	. 42
	10.3.1	Knock Out	. 42
	10.3.2	Sold Out	. 42
11	. Han	dling of new issues and deletions	. 43
	11.1.	Listing and Admission	. 43
	11.2.	Delistings and revocation of admissions	43
	11.3.	Subscription rights and new shares	. 43
12	2. Mist	rade Rules	. 44
	12.1.	Mistrade rule in equity market	. 44
	12.2.	Mistrade rule in bond market	45
	12.3.	Mistrade rule in structured products	. 46
	1221	Mistrada rula for cartificates and warrants	46



12.3.2	. Mistrade rule for Exchange Traded Funds (ETFs)	47
13. Eme	ergency Procedure	49
13.1.	Major problems in Xetra® T7	49
13.2.	Problems on participants side (trading volume* ≥ 50%)	49
13.3.	Problems on participants side (trading volume* < 50%)	50
13.4.	Restart of trading	50
13.5.	On-behalf-of-Trading (OBOT)	50
14. New	s & Xetra® T7 Newsboard	51
15. Con	tact	51



1. Introduction

The document at hand provides information about the organization of trading in Xetra® T7 on Wiener Börse. The market models for the trading procedures "Continuous Trading", "Auction" and "Continuous Auction" in Xetra® T7 are based on the General Terms and Conditions of Wiener Börse AG are described in a separate document. Furthermore, the market segmentation of Wiener Börse, the design of the Market Maker model etc. can be found in separate documents on https://www.wienerboerse.at.

Wiener Börse AG uses Xetra[®] (Exchange Electronic Trading) since November 5th, 1999. Xetra[®] is a fully electronic trading system for trading on the cash market (equities, bonds and structured products).

As of July 31st, 2017, a part of the cash market trading (equities and ETFs) of Wiener Börse was migrated to the modern trading architecture Xetra[®] T7. Since January 28th, 2019, all bonds, certificates and warrants on Wiener Börse are tradable on Xetra[®] T7. The current version of Xetra[®] T7 (Release 12.1) was introduced on Wiener Börse on May 13th, 2024.

The following market segments can be traded on the trading system Xetra® T7 of Wiener Börse:

- equity market
- bond market
- structured products



2. Trading procedures

In Xetra® T7 are the following trading procedures available:

- Continuous Trading (CT)
- Auction (AU)
- Continuous Auction (CA)

2.1. Trading procedure Continuous Trading with Auctions

In the following market segments of Wiener Börse, the trading procedure Continuous Trading with Auctions is offered:

equity market
prime market
standard market
direct market plus
direct market
global market

Figure 1: Market segment equity market trading procedure CT

bond market	
	public sector
	corporates prime
	corporates standard
	financial sector

Figure 2: Market segment bond market trading procedure CT

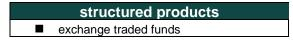


Figure 3: Market segment structured products trading procedure CT



2.1. Trading procedure Auction

In the following market segments of Wiener Börse, the trading procedure Auction is offered:

equity market		
	standard market	
	direct market plus	
	direct market	

Figure 4: Market segment equity market trading procedure AU

bond market		
public sector		
corporates prime		
corporates standard		
financial sector		
performance linked bonds		

Figure 5: Market segment bond market trading procedure AU

structured products	
certificates	certificates
	warrants
	exchange traded funds

Figure 6: Market segment structured products trading procedure AU

2.2. Trading procedure Continuous Auction

In the following market segments of Wiener Börse, the trading procedure Continuous Auction is offered:



Figure 7: Market segment equity market trading procedure CA

bond market
financial sector
public sector

Figure 8: Market segment bond market trading procedure CA

structured products
certificates
warrants

Figure 9: Market segment structured products trading procedure CA



3. Market Groups in Xetra® T7

A large number of instruments is available for trading in Xetra® T7. The allocation of these instruments to individual traders is organized by allocating market groups/product assignment groups (PAG) to individual user groups. Changes in instruments and the switching of instruments among market groups are disseminated in a timely manner through the Xetra® T7 newsboard to all participants.

3.1. Market Groups in equity market

	equity market		
Market Group	Market	Description	Trading Procedure
ATX	RM	prime market - stocks included in the ATX (ATX-stocks)	СТ
CTP	RM	prime market - stocks	СТ
CTD	RM	standard market - stocks	СТ
AOD	RM	standard market - stocks	AU
AOF	RM	standard market – foreign stocks	AU
DIPC	MTF	direct market plus - stocks	СТ
DIPA	MTF	direct market plus - stocks	AU
DIMC	MTF	direct market - stocks	СТ
DIMA	MTF	direct market - stocks	AU
GMC1	MTF	global market (US) - foreign stocks	СТ
GMC2	MTF	global market (GER) - foreign stocks	СТ
GMC3	MTF	global market (INTL) - foreign stocks	СТ
		Equities for professional clients ¹	
DIQI	MTF	"Non-CCP-eligible" stocks of the Direct Market for professional clients	AU
		arket MTF = Vienna MTF rading AU = Auction CA = Continuous Auction	

Figure 10: Xetra® T7 Market Groups for equity market

¹ "Professional Clients" according to this provision shall mean "Qualified Investors" according to Article 2 (e) of the Prospectus Regulation (this includes "Professional Clients" according to MiFID II): persons or entities that are listed in points (1) to (4) of Section I of Annex II to Directive 2014/65/EU, and persons or entities who are, on request, treated as professional clients in accordance with Section II of that Annex, or recognised as eligible counterparties in accordance with Article 30 of Directive 2014/65/EU unless they have entered into an agreement to be treated as non-professional clients in accordance with the fourth paragraph of Section I of that Annex.



3.2. Market Groups in bond market

	bond market				
Market Group	Market	Description	Trading Procedure		
		government bonds			
BRPC	RM/MTF	Public Bonds Regulated	СТ		
BPCA	RM/MTF	Public Bonds Regulated	CA		
GOVB	RM/MTF	Government bonds	AU		
GTB	RM/MTF	Federal Treasury Bills	AU		
GSTR	RM/MTF	Federal Government Interest	AU		
		corporate bonds, bonds financial/public			
BRCT	RM	Corporate Bonds (Non-Banks and foreign Banks), Foreign Bonds (Banks and Public Sector)	СТ		
вмст	MTF	Corporate Bonds (Non-Banks and foreign Banks) Foreign Bonds (Banks and Public Sector)	СТ		
BRCO	RM	Corporate Bonds (Non-Banks and foreign Banks)	AU		
вмсо	MTF	Corporate Bonds (Non-Banks and foreign Banks)	AU		
BM25	RM	Domestic Bonds (public), Foreign Bonds (Banks and Public Sector)	AU		
BR25	MTF	Domestic Bonds (public), Foreign Bonds (Banks and Public Sector)	AU		
		financial sector			
BR01	RM	Banking bonds (UniCredit Bank Austria AG, Schoellerbank AG, Bank Austria Creditanstalt Wohnbaubank AG, Pro Wohnbau AG)	AU		
BM01	MTF	Banking bonds (UniCredit Bank Austria AG, Schoellerbank AG, Bank Austria Creditanstalt Wohnbaubank AG)	AU		
BR03	RM	Banking bonds (Erste Group Bank AG, s-Wohnbaubank AG)	AU		
BM03	MTF	Banking bonds (Erste Group Bank AG, s-Wohnbaubank AG)	AU		
BR05	RM	Banking bonds (Bausparkasse der österr. Sparkassen, Alle Sparkassen)	AU		
BM05	MTF	Banking bonds (Bausparkasse der österr. Sparkassen AG, Alle Spk.)	AU		
BR07	RM	Banking bonds (RBI AG, Raiffeisen Bausparkasse GesmbH, Raiffeisen Wohnbaubank AG)	AU		
BM07	MTF	Banking bonds (RBI AG, Raiffeisen Bausparkasse GesmbH, Raiffeisen Wohnbaubank AG)	AU		
BR09	RM	Banking bonds (Raiffeisen-Holding NÖ-Wien reg. Gen.m.b.H., alle Raiffeisenlandesbanken)	AU		
BM09	MTF	Banking bonds (Raiffeisen-Holding NÖ-Wien reg. Gen.m.b.H., alle Raiffeisenlandesbanken)	AU		
BR11	RM	Banking bonds (Volksbank Wien AG, Kommunalkredit Austria AG, KA Finanz AG, Vorarlberger Volksbank e. Gen.)	AU		
BM11	MTF	Banking bonds (Volksbank Wien AG, Vorarlberger Volksbank reg. Gen.m.b.H., Kommunalkredit Austria AG, Allg. Bausparkasse e. Gen.)	AU		
BR13	RM	Banking bonds (Bank für Kärnten u. Steiermark, Drei-Banken-Konsortium, Oberbank AG, Bank für Tirol u. Vorarlberg)	AU		
BM13	MTF	Banking bonds (Bank für Kärnten u. Steiermark, Drei-Banken-Konsortium, Oberbank AG, Bank für Tirol u. Vorarlberg)	AU		
BR15	RM	Banking bonds (Oesterr. Kontrollbank AG, CAPITAL BANK – GRAWE GRUPPE AG, IMMO-Bank AG, BAWAG P.S.K, BAWAG Wohnbaubank AG, BAWAG Group AG)	AU		
BM15	MTF	Banking bonds (Oesterr. Kontrollbank AG, Semper Constantia Privatbank AG, CAPITAL BANK – GRAWE GRUPPE AG, IMMO-Bank AG, BAWAG P.S.K, BAWAG Wohnbaubank AG, BAWAG Group AG)	AU		



		mortgage backed bonds	
BR17	RM	Mortgage backed bonds (Pfandbrief Bank (Österreich) AG, HYPO-Bank Burgenland AG, Austria Anadi Bank AG, Hypo Wohnbaubank AG, Hypo Vorarlberg Bank AG)	AU
BM17	MTF	Mortgage backed bonds	AU
BR19	RM	Mortgage backed bonds (Hypo Tirol Bank AG, Landes-Hypothekenbank Steiermark AG)	AU
BR21	RM	Mortgage backed bonds (Salzburger Landes-Hypothekenbank AG, Oberösterreichische Landesbank AG)	AU
BR23	RM	Mortgage backed bonds (Hypo NOE Landesbank für Niederösterreich und Wien AG)	AU
		bonds (unit quotation)	
BRST	RM	Bonds in unit quotation	AU
BMST	MTF	Bonds in unit quotation	AU
		bonds	
BRCA	RM	Bonds (all issuers)	CA
вмса	MTF	Bonds (all issuers)	CA
		bonds NON-CCP	
BRNC	RM	"Non-CCP-eligible" Bonds	AU
BMNC	MTF	"Non-CCP-eligible" Bonds	AU
BMN2	MTF	"Non-CCP-eligible" Bonds	AU
BMN3	MTF	"Non-CCP-eligible" Bonds	AU
BMN4	MTF	"Non-CCP-eligible" Bonds	AU
SRNC	RM	"Non-CCP-eligible" Bonds in unit quotation	AU
SMNC	MTF	"Non-CCP-eligible" Bonds in unit quotation	AU
		bonds for professional clients ²	
BRQI	RM	bonds in RM for professional clients	AU
BMQI	MTF	bonds in MTF for professional clients	AU
BRNQ	RM	"Non-CCP-eligible" bonds in RM for professional clients	AU
BMNQ	MTF	"Non-CCP-eligible" bonds in MTF for professional clients	AU
BNQ2	MTF	"Non-CCP-eligible" bonds in MTF for professional clients	AU
BNQ3	MTF	"Non-CCP-eligible" bonds in MTF for professional clients	AU
		ket MTF = Vienna MTF ding AU = Auction CA = Continuous Auction	

Figure 11: Xetra® T7 Market Groups for bond market

² "Professional Clients" according to this provision shall mean "Qualified Investors" according to Article 2 (e) of the Prospectus Regulation (this includes "Professional Clients" according to MiFID II): persons or entities that are listed in points (1) to (4) of Section I of Annex II to Directive 2014/65/EU, and persons or entities who are, or nequest, treated as professional clients ib accordance with Section II of that Annex, or reduced as eligible counterparties in accordance with the fourth persons of Section I of the Annex. agreement to be treated as non-professional clients in accordance with the fourth paragraph of Section I of that Annex.



3.3. Market Groups in structured products

		structured products	
Market Group	Market	Description	Trading Procedure
		certificates & warrants	
CRAO	RM	Certificates, Warrants	AU
CMAO	MTF	Certificates, Warrants	AU
CRNU	RM	Certificates, Warrants (NON-CCP)	AU
CMNU	MTF	Certificates, Warrants (NON-CCP)	AU
CRPA	RM	Certificates (PERCENT)	AU
CMPA	MTF	Certificates (PERCENT)	AU
CRNP	RM	Certificates (NON-CCP+PERCENT)	AU
CMNP	MTF	Certificates (NON-CCP+PERCENT)	AU
CERA	RM	Certificates, Warrants EGB AUT Underlyings	CA
CEMA	MTF	Certificates, Warrants EGB AUTUnderlyings	CA
CERD	RM	Certificates, Warrants EGB DEU Underlyings	CA
CEMD	MTF	Certificates, Warrants EGB EU Underlyings	CA
CERO	RM	Certificates, Warrants EGB INT Underlyings	CA
СЕМО	MTF	Certificates, Warrants EGB INT Underlyings	CA
CCRA	RM	Certificates, Warrants RBI AUT Underlyings	CA
CCMA	MTF	Certificates, Warrants RBI AUT Underlyings	CA
CCRD	RM	Certificates, Warrants RBI DEU Underlyings	CA
CCMD	MTF	Certificates, Warrants RBI DEU Underlyings	CA
CCRO	RM	Certificates, Warrants RBI INT Underlyings	CA
ССМО	MTF	Certificates, Warrants RBI INT Underlyings	CA
CBRO	RM	Certificates, Warrants BRK INT Underlyings	CA
СВМО	MTF	Certificates, Warrants BRK INT Underlyings	CA
		certificates & warrants for professional clients ³	
CRQI	RM	Certificates, Warrants in RM for professional clients	AU
CMQI	MTF	Certificates, Warrants in MTF for professional clients	AU
CRNQ	RM	"Non-CCP-eligible" Certificates, Warrants in RM for prof. clients	AU
CMNQ	MTF	"Non-CCP-eligible" Certificates, Warrants in MTF for prof. clients	AU

³ "Professional Clients" according to this provision shall mean "Qualified Investors" according to Article 2 (e) of the Prospectus Regulation (this includes "Professional Clients" according to MiFID II): persons or entities that are listed in points (1) to (4) of Section I of Annex II to Directive 2014/65/EU, and persons or entities who are, on request, treated as professional clients in accordance with Section II of that Annex, or recognised as eligible counterparties in accordance with Article 30 of Directive 2014/65/EU unless they have entered into an agreement to be treated as non-professional clients in accordance with the fourth paragraph of Section I of that Annex.



	exchange traded funds							
ETF	RM/MTF	passively managed investment funds	СТ					
ETF2	MTF	passively managed investment funds	СТ					
FOAO	RM/MTF	passively managed investment funds	AU					
	RM = Regulated Market MTF = Vienna MTF CT = Continuous Trading AU = Auction CA = Continuous Auction							

Figure 12: Xetra® T7 Market Groups für structured products



4. Trading phases

A trading day in Xetra® T7 is basically divided into three phases:

- Pre-Trading phase
- Trading phase
- Post-Trading phase

These phases are decisive for all products. Depending on the trading procedure different

- Product States
- Instrument States

are available which identify the sequence of individual product states and instrument phases.

4.1. Product- and instrument phases (states) in Continuous Trading with Auctions

The following diagram shows the sequence of product states and the related instrument states for trading model Continuous Trading with Auctions:

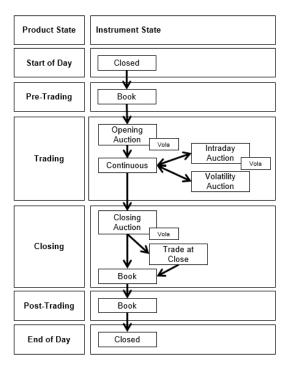


Figure 13: Product and Instrument States in trading procedure CT

■ Start of Day

The product state Start of Day represents the time before activity starts. Members have no access to the order book in this product state.



All instruments are in the instrument state Closed. During this state no access to the order book is available and no public market data is published by the exchange.

The Start of Day is followed by the Pre-Trading phase.

■ Pre-Trading

The product state Pre-Trading occurs before trading starts. It is typically a time where traders may maintain their orders prior to the start of trading. No matching occurs in this phase.

Instruments are in the instrument state Book. In the instrument state Book no public market data is published by the exchange.

With the end of Pre-Trading the trading phase starts.

Trading

The product state Trading represents the trading phase. The standard procedure for the product state Trading is that after an opening auction call, the instruments are in "Continuous", possibly interrupted by volatility auctions or intraday auctions.

For each instrument the phase Trading begins with the auction call. This state represents the auction call of all types of auctions, i.e. Opening Auction, Intraday Auction, Closing Auction and Volatility Auction. At the end of an auction instrument state, an order book uncrossing may occur, potentially resulting in an auction matching. After the opening auction the instrument state switches to Continuous. The instrument state Continuous is the state where continuous matching of orders and quotes take place. During this state the order book is also open, i.e. price and quantity information is published by the exchange. Order and quote maintenance is possible while the instrument state is Continuous.

The instrument state Continuous can be interrupted by auction call. This can happen when a scheduled auction starts or when a volatility interruption is triggered.

Auction call based on a volatility interruption are characterized by a special volatility indicator, which will be published to the market. A volatility interruption can also be triggered at the end of an auction call. In this case the auction call will be extended and the volatility indicator is published. During the auction call the same level of order and quote maintenance, execution and availability of public market data is given as for any other auction call.

The product state Trading ends with the start of the scheduled Closing Auction.



■ Closing

The product state closing is between the phases Trading and Post-Trading. It covers the time between the end of continuous trading and the end of the closing auction.

The product state Closing ends automatically when there is no more running auction in any of the product's instruments. The end of the product state closing marks the moment when trades can no longer occur for the affected product for the rest of the day.

Instruments switch to the state Auction when Closing begins. At the end of this closing auction the order book will be uncrossed with the result of a price determination or – for ETFs only – with an auction price without turnover. Afterwards the instrument state changes to Book. In both order and quote maintenance is supported.

During the instrument state Auction the order book is open, i.e. price and quantity information is published by the exchange. In the state Book the order book is completely closed.

■ Post-Trading

The product state Post-Trading terminates the trading session of a business day. It is typically a time where traders can maintain their orders in preparation of the next trading day. No matching occurs in this phase.

Instruments are in the instrument state Book. No public market data is distributed.

End of Day

The product state End of Day represents the time that is reserved for the end-of-day processing and housekeeping measures by the exchange. Members have no access to the order book in this product state.

All instruments are in the instrument state Closed. No public market data will be published during this state.



4.2. Product- and instrument Phases (states) in Auction

In the trading procedure Auction the sequence of product states is quite similar to the sequence for the trading model Continuous Trading with Auctions, i.e. the trading day starts with the product state "Start of Day" followed by the "Pre-Trading", "Trading" and "Post-Trading" state and ends with the product state "End of Day".

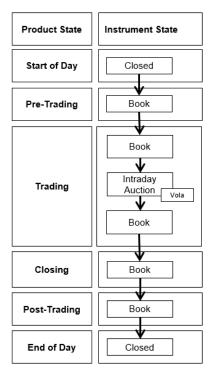


Figure 14: Product and Instrument States in trading procedure AU

The trading states of the One Auction trading model mainly differ in the instrument states from the Continuous Trading with Auctions trading model, i.e. with the start of the product state "Trading" the instrument state is Book until the scheduled intraday auction call is triggered.

In the instrument state Auction orders and quotes can be maintained. During this state the order book is open, i.e. price and quantity information is published by the exchange.

No trading occurs until the end of the auction call when an order book uncrossing may occur, resulting in an auction matching or in an extension of the auction call due to a volatility interruption. In both cases the market will be informed by the exchange.

After the instrument state Auction the instrument state is Book, order and quote maintenance is possible but no public market data is disseminated.



Since the One Auction trading model consists of one intraday auction only the trading phase will be terminated by the scheduled start of the product state "Post-Trading". The instruments remain unchanged in Book.

The trading day ends with the product state End of Day. Members have no access to the order book in this product state.

All instruments are in the instrument state Closed. Customers cannot access the order book and no public market data will be published during this state.

4.3. Product- and instrument phases (states) in Continuous Auction

In the trading procedure Continuous Auction the sequence of product states is quite similar to the sequence for the trading model Auction, i.e. the trading day starts with the product state "Start of Day" followed by the "Pre-Trading", "Trading" and "Post-Trading" state and ends with the product state "End of Day".

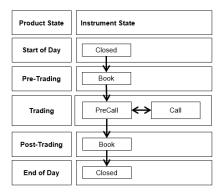


Figure 15: Product and Instrument States in trading procedure AU

The trading procedure "Continuous Auction" differs mainly in the instrument phases from the trading procedure "Auction".

Start of Day

The product state Start of Day represents the time before activity starts. Members have no access to the order book in this product state.

All instruments are in the instrument state Closed. During this state no access to the order book is available and no public market data is published by the exchange.

The Start of Day is followed by the Pre-Trading phase.



■ Pre-Trading

The product state Pre-Trading occurs before trading starts. It is typically a time where traders may maintain their orders prior to the start of trading. No matching occurs in this phase.

Instruments are in the instrument state Book. In the instrument state Book public market data is partly published by the exchange (only quotes are visible).

With the end of Pre-Trading the trading phase starts.

■ Trading

The product state Trading represents the trading phase.

The instruments are in the "pre-call". During this instrument status the order book is open, public market data (price information) are published and orders / quotes can be entered, changed or deleted. If the issuer is in the order book with a quote in the "pre-call" and an order is placed on it, a price determination is made, provided that the amount of the aforementioned quote is sufficient. If the quantity of the order exceeds the quantity of the quote, a change to the instrument status "call" occurs and after a certain time a partial execution occurs up to the existing quantity of the quote and the remaining quantity remains in the order book and in the instrument status call.

If there is a crossed order book without a quota of the issuer, a change to the instrument status "call" occurs. Only by entering a "matching quote" with a sufficient quantity does a price determination take place and the change to the instrument status "Pre-Call" is carried out.

The product state Trading ends with the start of post-trading.

■ Post-Trading

The product state Post-Trading terminates the trading session of a business day. It is typically a time where traders can maintain their orders in preparation of the next trading day. No matching occurs in this phase.

Instruments are in the instrument state Book. No public market data is distributed.

■ End of Day

The product state End of Day represents the time that is reserved for the end-of-day processing and housekeeping measures by the exchange. Members have no access to the order book in this product state.

All instruments are in the instrument state Closed. No public market data will be published during this state.



4.4. Further product- and instrument phases (states)

Beside the previously mentioned product and instrument phases, further possibilities are available:

■ Delete

The instrument state "DEL" (Delete) indicates that the instrument has exceeded its last trading date and is therefore scheduled for deletion.

■ Halt

Market Supervision may halt the market if it judges that market conditions or technical conditions impair the integrity of the market. In such a case, a product will be set to the product state Halt. In the product state Halt, no matching occurs and order book access is restricted.

When a product is set to Halt all non-persistent orders/quotes are getting deleted by Xetra® T7 and all instruments are set to the instrument state closed.

■ Holiday

The product state Holiday applies to products that are not open for trading on that day, even though the exchange is open. Members have no access to the order book for a product that is in the product state Holiday.

All instruments are in the instrument state Closed.

■ Stop

The exchange operating company can temporarily stop the trading of an instrument - irrespective of the status of the product. In these cases, an instrument is switched to the "Stop" status, which means that trading is no longer possible and access to the order book is no longer possible. If an instrument is switched to the "Stop" status, all non-persistent orders/quotes are automatically deleted.

Suspend

The status "Suspend" is only available for a specific instrument and can be set any time independently of the product state.

When the instrument state qualifier is set to Suspend by Market Operations, the instrument state is changed to "suspended" and all orders and quotes in the order book will be deleted. In case the order book is not empty, a broadcast message of type "Instrument Suspension" is sent to all sessions indicating that orders and quotes have been deleted.



■ Trade at Close

The instrument phase Trade at Close is as a potential continuous trading phase following a closing auction with successful price determination and turnover in the trading model Continuous Trading with Auctions. Matching is possible only at the fixed closing auction price.

■ Vola

The status "Vola" can only occur for an instrument, both in the product status "Trading" as well as "Closing", and marks a "Volatility interruption". In the instrument status "Vola" orders and quotes can be entered, modified and deleted. During this status, the order book is open and an indicative price and an indicative quantity can be displayed. There is no trading until the end of the volatility interruption is reached. At the end of the volatility interruption, the price determination takes place and trades can be concluded.



5. Trading calendar, Trading hours and Auction Plans

The trading calendar, the trading hours as well as detailed information on times and durations eg of the opening are described in this section.

5.1. Trading calendar

Trading on Wiener Börse is basically possible from Mondays to Fridays. The applicable trading calendar with all information on the exchange holidays is available on the website of Wiener Börse (https://www.wienerboerse.at/en/trading/trading-information/trading-calendar/). Please note that all non-trading days are non-settlement days.

5.2. Trading hours

The (stock exchange) trading hours for the trading procedures Continuous Trading with Auctions, Auction and Continuous Auction are individually regulated and may vary depending on the market segment. Timestamps are meant as the earliest timestamp for the explicit trading phase change. Relevant are the trading phase changes in the trading system for Xetra® T7.

<u>Please note:</u> On the last trading day of a year different trading times apply. These times are published in the correspondent announcements.

5.2.1. Trading hours in equity market

For stocks (including shares represented by certificates) and other equity securities (such as participation certificates, participation rights, UCITS shares, etc.), the following trading hours apply in the trading procedures Continuous Trading with Auctions and Auction. For equities in market group ATX differing auction trading hours are applicable on settlement days and non-settlement days.

	Pre-Trade	Opening Auction		Intraday Auction		Closing Auction	Trade at Close	Post-Trade
ATX	08:00 - 08:55	08:55 - 09:00¹	Continuous Trading	12:00 - 12:03 ¹		17:30 - 17:35¹	17:35² - 17:45	17:45 - 17:50
ATX (Settl. Day)	08:00 - 08:55	08:55 - 09:00¹		12:00 - 12:05¹	Continuous Trading	17:30 - 17:35¹	17:35² - 17:45	17:45 - 17:50
СТР	08:00 - 08:55	08:55 - 09:04 ¹		12:00 - 12:03¹	Contir Trac	17:30 - 17:35¹	17:35² - 17:45	17:45 - 17:50
CTD,DIPC,DIMC	08:00 - 08:55	08:55 - 09:04 ¹		-		17:30 - 17:35¹	17:35² - 17:45	17:45 - 17:50
GMC1,GMC2,GMC3	08:00 - 08:55	08:55 - 09:05¹		-		17:30 - 17:32¹	17:32² - 17:42	17:42 - 17:50
AOD,AOF DIPA,DIMA,DIQI	Pre-Trade 08:00 – 12:30			Auction 12:30 - 13:30 ¹		Post/Trade 13:30² – 17:50		
1 earliest end (random e	end within 30 second	s after planned end o	of the call p	hase)				

Figure 16: Trading hours in market segment equity market



5.2.2. Trading hours in bond market

Trading hours for bonds in the trading procedures CT, AU and CA:

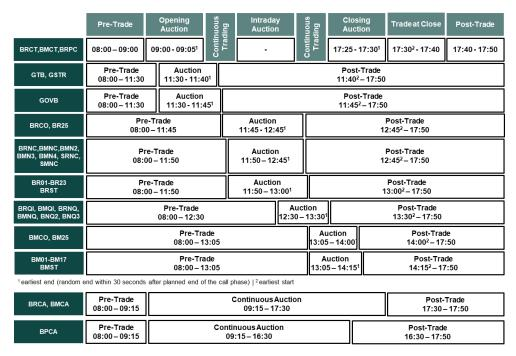


Figure 17: Trading hours in market segment bond market

5.2.3. Trading hours in structured products

Trading hours for certificats and warrants in the trading procedures Continuous Auction and Auction:




Figure 18: Trading hours for certificates and warrants

Trading hours for ETFs in the trading procedures Continuous Trading with Auctions and Auction:



¹ earliest end (random end within 30 seconds after planned end of the call phase ² earliest start

Figure 19: Trading hours for Exchange Traded Funds



5.3. Auction plans

The auction plans per Market Group are shown below for each market segment.

5.3.1. Auction plans for equity market

Auction plan for Market Group ATX (Non-Settlement Day):

		Trade							
Pre-Trade	Opening Auction	Continuous Trading	Intraday Auction	Continuous Trading	Closing Auction	Trade at Close	Post-Trade		
08:00 - 08:55	Call¹ max. 5 mins 30 sec		Call ¹ max. 3 mins 30 sec	12:03² - 17:30	Call ¹ max. 5 mins 30 sec	17:35² - 17:45	17:45 - 17:50		

¹ random end | ² earliest start | PD³ = price determination

■ Auction plan for Market Group ATX (Settlement Day):



¹ random end | 2 earliest start | PD3 = price determination

■ Auction plan for Market Group CTP:



¹ random end | 2 earliest start | PD3 = price determination

■ Auction plan for Market Groups CTD, DIPC and DIMC:

		Trade						
Pre-Trade	Open Aucti		Continuous Trading	Closing Auction		Trade at Close	Post-Trade	
08:00 - 08:55	Call ¹ 9 mins	PD ³ max. 30 sec	09:04² - 17:30	Call ¹ 5 mins	PD ³ max. 30 sec	17:35² - 17:45	17:45 - 17:50	

¹ random end | ² earliest start | PD³ = price determination

Auction plan for Market Groups GMC1, GMC2 and GMC3:

		Trade						
Pre-Trade	Opening Auction	Continuous Trading	Closing Auction	Trade at Close	Post-Trade			
	Call ¹ max. 10 mins 30 sec	09:05 ² - 17:30	Call ¹ PD ³ max. 30 sec	17:32² - 17:42	17:42 - 17:50			

Auction plan for Market Groups AOD, AOF, DIPA, DIMA and DIQI:



1 random end | 2 earliest start | PD3 = price determination

5.3.2. Auction plans for bond market

Auction plan for Market Groups BRCT, BMCT and BRPC:

		Trade						
Pre-Trade	Opening Auction		Continuous Trading	Closing Auction		Trade at Close	Post-Trade	
08:00 - 09:00	Call ¹ 5 mins	PD ³ max. 30 sec	09:05² - 17:25	Call ¹ 5 mins	PD ³ max. 30 sec	17:30² - 17:40	17:40 - 17:50	

¹ random end | ² earliest start | PD³ = price determination

■ Auction plan for Market Groups GTB and GSTR:

	Trade		
Pre-Trade	Auction	Post-Trade	
08:00 – 11:30	Call ¹ 10 mins	PD ³ max 30 sec	11:40² - 17:50

¹ random end | ² earliest start | PD³ = price determination

■ Auction plan for Market Groups GOVB:

	Trade		
Pre-Trade	Auction	Post-Trade	
08:00 - 11:30	Call ¹ 15 mins	PD ³ max 30 sec	11:45² - 17:50

¹ random end | ² earliest start | PD³ = price determination



■ Auction plan for Market Groups BRCO and BR25:

	Trade		
Pre-Trade	Auction	Post-Trade	
08:00 – 11:45	Call¹ 60 mins	PD ³ max 30 sec	12:45² - 17:50

¹ random end | ² earliest start | PD³ = price determination

■ Auction plan for Market Groups BRNC, BMNC, BMN2, BMN3, BMN4, SRNC and SMNC:

	Trade		
Pre-Trade	Auction	Post-Trade	
08:00 - 11:50	Call ¹ 55 mins	PD ³ max 30 sec	12:45² - 17:50

¹ random end | 2 earliest start | PD3 = price determination

■ Auction plan for Market Groups BR01 – BR23 and BRST:

	Trade		
Pre-Trade	Auction		Post-Trade
08:00 - 11:50	Call ¹ 70 mins	PD ³ max 30 sec	13:00² - 17:50

¹ random end | ² earliest start | PD³ = price determination

■ Auction plan for Market Groups BRQI, BMQI, BRNQ, BMNQ, BNQ2 and BNQ3:



¹ random end | ² earliest start | PD³ = price determination

■ Auction plan for Market Groups BMCO and BM25:

	Trade		
Pre-Trade	Auction		Post-Trade
08:00 - 13:05	Call ¹ 55 mins	PD ³ max 30 sec	14:00² - 17:50

¹ random end | 2 earliest start | PD3 = price determination



■ Auction plan for Market Groups BM01 – BM17 and BMST:

	Trade		
Pre-Trade	Auction		Post-Trade
08:00 - 13:05	Call ¹ 70 mins	PD ³ max 30 sec	14:15² - 17:50

¹ random end | ² earliest start | PD³ = price determination

Auction plan for Market Groups BRCA and BMCA:

		Trade								
Pre-Trade	Auc	Auction 1 Auction 2				Auction n			Post-Trade	
08:00 - 09:15	JL	Call max. 30 sec	PD	Pre-Call max. 30 sec			Call max. 30 sec	PD	17:30 - 17:50	

Auction plan for Market Group BPCA



5.3.3. Auction plans for structured products

Auction plan for Market Groups CERA, CEMA, CERD, CEMD, CERO, CEMO, CCRA, CCMA, CCRD, CCMD, CCRO and CCMO:



Auction plan for Market Groups ETF and ETF2:

			Trade			
Pr	e-Trade	Opening Auction	Continuous Trading	Closing Auction	Trade at Close	Post-Trade
		Call ¹ max. 9 mins 30 sec		Call ¹ PD ³ max. 30 sec	17:32² - 17:42	17:42 - 17:50

¹ random end | 2 earliest start | PD3 = price determination



■ Auction plan for Market Groups FOAO, CRAO, CMAO, CRNU, CMNU, CRPA, CMPA, CRNP, CMNP, CRQI, CMQI, CRNQ and CMNQ:



¹ random end | ² earliest start | PD³ = price determination



6. Volatility Interruption

Xetra® T7 offers for the trading procedures "Continuous Trading with Auctions" and "Auction" the safeguard mechanism "Volatility Interruption".

6.1. Volatility corridors

The values of the dynamic as well as the static volatility corridor are determined for each instrument individually by Wiener Börse. The volatility corridors are constantly reviewed and can be adapted at any time. The tables below show the ranges of the volatility corridors in Xetra® T7 per Market Group. The exact values of the volatility corridors per instrument are <u>not</u> disclosed.

6.1.1. Volatility corridors for equity market and Exchange Traded Funds

		Eq	uities & Exchai	nge Traded Funds
Market Segment		Prime Ma Standard Mark Direct Market (F Global Market, I	et (CT) Plus) (CT)	Standard Market (AU) Direct Market (Plus) (AU) ETF (AU)
Xetra® T7 Mark	et Groups	ATX, CT CTD, DIPC, GMC1, GMC2 ETF, ET	DIMC , GMC3	AOD, AOF DIPA, DIMA, DIQI FOAO
Price ir	ı€	Dynamic Corridor	Static Corridor	Dynamic Corridor = Static Corridor
0,0001 € -	24,9999 €	3,000% - 6,000%	max. 9,000 %	3,500% - 10,000%
25,0000 € -	49,9999€	2,500% - 5,000%	max. 7.500 %	3,000% - 8,000%
50,0000 € -	99,9999€	2,000% - 4,500%	max. 6,750 %	2,500% - 7,000%
100,0000 € -	499,9999€	1,500% - 4,000%	max. 6,000 %	2,000% - 6,000%
500,0000 € -	999,9999 €	1,000% - 3,500% max. 5,250		1,500% - 5,000%
1.000,0000 € -	9.999,9999€	0,750% - 3,000% max. 4,500 %		1,000% - 4,000%
10.000,0000€ -		0,250% - 1,750%	max. 2,625 %	0,250% - 2,250%

Figure 20: Bandwith of volatilty corridors for equity market and ETFs

6.1.2. Volatility corridors for bond market

					Bonds	;		
Xetra® T7 Market Groups	Trading Procedure	Dynami	ic (Corridor	Static Corridor	,		orridor = orridor
BRPC, BRCT, BMCT	CT	20 BP	-	200 BP	max. 300 BP	-	-	-
GOVB, GTB, GSTR, BRCO, BMCO, BR25, BM25, BR01, BM01, BR03, BM03, BR05, BM05, BR07, BM07. BR09, BM09, BR11, BM11, BR13, BM13, BR15, BM15, BR17, BM17, BR19, BR21, BR23, BRST, BMST, BRNC, BMNC, BMN2, BMN3, BMN4, SRNC, SMNC, BRQI, BMQI, BRNQ, BMNQ, BNQ2, BNQ3	AU	-	-	-	-	20 BP	-	300 BP
BRCA, BMCA, BPCA	CA	n.a.	-	n.a.	n.a.	n.a.	-	n.a.
BRST, BMST	AU	-	-	-	-	0.2000%	-	3.0000%

Figure 21: Bandwith of volatilty corridors for bond market



6.1.3. Volatility corridors for structured products excl. Exchange Traded Funds

		Certificates & Warrants						
Xetra® T7 Market Groups	Trading Procedure	Dynami	c (Corridor	Static Corridor			orridor = orridor
CMAO, CMNU, CRAO, CRNU, CRQI, CMQI, CRNQ, CMNQ	AU	-	-	-	-	0,2000%	-	10,0000%
CMNP, CMPA, CRNP, CRPA, CRQI, CMQI, CRNQ, CMNQ	AU	-	-	-	-	20 BP	-	1.000 BP
CCMA, CCMD, CCMO, CCRA, CCRD, CCRO, CEMA, CEMD, CEMO, CERA, CERD, CERO	CA	n.a.	-	n.a.	n.a.	n.a.	-	n.a.

Figure 22: Bandwith of volatilty corridors for strucutred products excl. ETFs

6.2. Duration of Volatility Interruptions

The duration of a volatility interruption may vary by market segment and market group.

6.2.1. Duration of the Volatility Interruption in equity market

	equity market								
Market Group	Trading procedure	Duration	Market Group	Trading procedure	Duration				
ATX	СТ	2 Mins.	AOD	AU	5 Mins.				
CTD	СТ	2 Mins.	AOF	AU	5 Mins.				
CTP	СТ	2 Mins.	DIMA	AU	5 Mins.				
DIMC	СТ	2 Mins.	DIPA	AU	5 Mins.				
DIPC	СТ	2 Mins.	DIQI	AU	5 Mins				
GMC1	СТ	2 Mins.							
GMC2	СТ	2 Mins.							
GMC3	СТ	2 Mins.							
CT = Continuous	CT = Continuous Trading AU = Auction CA = Continuous Auction								

Figure 23: Duration of volatility interruptions in equity market



6.2.2. Duration of the Volatility Interruption in bond market

bond market									
Market Group	Trading procedure	Duration	Market Group	Trading procedure	Duration				
BRPC	СТ	2 Mins.	BM15	AU	15 Mins.				
GOVB	AU	15 Mins.	BR17	AU	15 Mins.				
GTB	AU	15 Mins.	BM17	AU	15 Mins.				
GSTR	AU	15 Mins.	BR19	AU	15 Mins.				
BRCT	СТ	2 Mins.	BR21	AU	15 Mins.				
BMCT	СТ	2 Mins.	BR23	AU	15 Mins.				
BRCO	AU	15 Mins.	BRST	AU	15 Mins.				
вмсо	AU	15 Mins.	BMST	AU	15 Mins.				
BR25	AU	15 Mins.	BRQI	AU	15 Mins.				
BM25	AU	15 Mins.	BMQI	AU	15 Mins.				
BR01	AU	15 Mins.	BRNQ	AU	15 Mins.				
BM01	AU	15 Mins.	BMNQ	AU	15 Mins.				
BR03	AU	15 Mins.	BNQ2	AU	15 Mins.				
BM03	AU	15 Mins.	BNQ3	AU	15 Mins.				
BR05	AU	15 Mins.	BRCA	CA	n.a.				
BM05	AU	15 Mins.	BMCA	CA	n.a.				
BR07	AU	15 Mins.	BPCA	CA	n.a.				
BM07	AU	15 Mins.	BRNC	AU	15 Mins.				
BR09	AU	15 Mins.	BMNC	AU	15 Mins.				
BM09	AU	15 Mins.	BMN2	AU	15 Mins.				
BR11	AU	15 Mins.	BMN3	AU	15 Mins.				
BM11	AU	15 Mins.	BMN4	AU	15 Mins.				
BR13	AU	15 Mins.	SRNC	AU	15 Mins.				
BM13	AU	15 Mins.	SMNC	AU	15 Mins.				
BR15	AU	15 Mins.		•					
CT = Continuous	Trading AU = Auct	ion CA = Continuo	ous Auction						

Figure 24: Duration of volatility interruptions in bond market



6.2.3. Duration of the Volatility Interruption in structured products

	structured products									
Market Group	Trading procedure	Duration	Market Group	Trading procedure	Duration					
CRAO	AU	5 Mins.	CCRA	CA	n.a.					
CMAO	AU	5 Mins.	CCMA	CA	n.a.					
CRNU	AU	5 Mins.	CCRD	CA	n.a.					
CMNU	AU	5 Mins.	CCMD	CA	n.a.					
CRPA	AU	5 Mins.	CCRO	CA	n.a.					
CMPA	AU	5 Mins.	ССМО	CA	n.a.					
CRNP	AU	5 Mins.	CRQI	AU	5 Mins.					
CMNP	AU	5 Mins.	CMQI	AU	5 Mins.					
CERA	CA	n.a.	CRNQ	AU	5 Mins.					
CEMA	CA	n.a.	CMNQ	AU	5 Mins.					
CERD	CA	n.a.	ETF	CT	2 Mins.					
CEMD	CA	n.a.	ETF2	CT	2 Mins.					
CERO	CA	n.a.	FOAO	AU	5 Mins.					
СЕМО	CA	n.a.								
CT = Continuous	CT = Continuous Trading AU = Auction CA = Continuous Auction									

Figure 25: Duration of volatility interruptions in structured products



7. Pre-Trade Controls

In addition to the safeguard mechanism "volatility interruption" Xetra® T7 offers the following pre-trade controls on instrument-level:

- Price Collar Check
- Maximum Order Volume
- Maximum Order Value

If the specified limits are exceeded, Xetra® T7 prevents acceptance of the entered order. This is done by appropriate alerts in Xetra® T7. Regardless of the pre-trade controls in Xetra® T7, each trading member has the option to set his own pre-trade checks or order limits.

The following Pre-Trade Control parameters were agreed with the Austrian Financial Market Authority (FMA):

Asset Class / Segment	Maximum Order Volume (Order Volume _{max}) ¹	Maximum Order Value (Order Value _{max}) ¹		
Equities ATX Five	= Number of listed shares * FFF * 0,5 %	= Order Volume _{max} * Last Price (RP) on due date (€)		
Equities ATX (excl. ATX Five)	= Number of listed shares * FFF * 1 %	= Order Volume _{max} * Last Price (RP) on due date (€)		
Equities ATX Prime (excl. ATX)	= Number of listed shares * FFF * 3 %	= Order Volume _{max} * Last Price (RP) on due date (€)		
Equities and equity-like products (excl. ATX Prime, Global Market)	$= \frac{\text{Order Value } max}{\text{Last Price (RP) on due date } (\mathbf{E})}$	1.000.000 €		
Equities Global Market	$= \frac{\text{Order Value } max}{\text{Last Price (RP) on due date } (\mathbf{\in})}$	500.000 €		
ETFs, ETCs and ETNs	$= \frac{\text{Order Value } max}{\text{Last Price (RP) on due date } (\mathbf{\in})}$	500.000 €		
Certificates, Warrants	$= \frac{\text{Order Value } max}{\text{Last Price (RP) on due date } (\mathbf{\mathfrak{C}})}$	500.000 €		
Bonds (unit-quotation)	$= \frac{\text{Order Value } max}{\text{Last Price (RP) on due date } (\mathbf{\in})}$	5.000.000 €		
Bonds (%-quotation)	Nominal value 1.000.000 Minimum Nominal Value 5.000.000 €			

¹ Conversion into € on due date based on ECB-reference rate RP = Referenceprice | FFF = Free Float Factor

Figure 26: Overview Pre-Trade Controls parameter

The "free float factor" (FFF) for Prime Market shares (including ATX Five and ATX) is reviewed quarterly (March, June, September and December). The FFF, as well as the price of Prime Market shares (including ATX Five and ATX) at the due date (= closing price on the quarterly expiration day), is used to determine the Maximum Order Value and Maximum Order Volume. With regard to the price at due date, the same applies to all remaining asset classes / segments. The parameters are adjusted in Xetra T7 with effect Wednesday after the quarterly expiration day.



7.1. Price Collar Check

The Price Collars (Price Reasonability Check) prevents orders/quotes with a too large price difference to a reference price from entering the order book. The check is performed in all trading phases in which an order/quote entry or order/quote modification is possible. Market orders are not considered in the check. The price collar check requirement is covered by the "price reasonability check" functionality in Xetra® T7.

7.2. Maximum Order Volume

A validation of the maximum order volume prevents the entry of orders with a too high quantity in the order book. The maximum order volume is determined by the exchange operating company per instrument, reviewed on an ongoing basis and adjusted if necessary.

The order quantity of a new order or a modified order is checked against the maximum order volume. If the order volume entered exceeds the predefined, maximum order volume, the order is rejected by the trading system.

Unhindered, each trading member can define a maximum order volume per trader. Successful placement of an order must comply with the values predefined by the exchange operating company and the trading member.

7.3. Maximum Order Value

A validation of the maximum order value prevents the entry of orders with a too high value in the order book. The order value of a new order or a modified order is checked against the maximum order value. If the order value entered exceeds the predefined, maximum order value, the order is rejected by the trading system.

The maximum order value is determined by the exchange operating company per instrument, reviewed on an ongoing basis and adjusted if necessary.

Unhindered, each trading member can define a maximum order value per trader. Successful placement of an order must comply with the values predefined by the exchange operating company and the trading member.



8. Order-to-Trade Ratio (OTR)

The order-to-trade ratio (OTR) describes the relation between entering, modifying and deleting orders / quotes and executed transactions. MiFID II requires exchange operating companies (trading venues) to calculate the ratio of orders/quotes to transactions (OTRs) effectively entered into the trading system by each trading member at the level of each financial instrument in two ways:

■ Calculation of number-based OTR

$$OTR_{no} = \frac{Total\ number\ of\ orders\ \&\ quotes}{Total\ number\ of\ transactions + Floor} - 1$$

Figure 27: Formula for the calculation of the number-based OTR

■ Calculation of volume-based OTR

$$OTR_{vol} = rac{Total\ volume\ of\ orders\ \&\ quotes}{Total\ volume\ of\ transactions + Floor} - 1$$

Figure 28: Formula for the calculation of the volume-based OTR

Both OTRs must be calculated on a daily basis for each financial instrument per trading member.

8.1. Parameter for the number-based OTR

The predefined maximum number-based OTR parameters are set by asset class, segment and account type:

Asset Class	Segment	Limit MM¹	Limit A¹	Limit P¹
Equities	Austrian Market	50.000	5.000	30.000
	Global Market	250.000	10.000	50.000
ETFs	-	250.000	10.000	50.000
Bonds	-	100.000	50	50
Certificates & Warrants	-	500.000	50	50
¹ MM = Market Maker A = Agent P = Proprietary				

Figure 29: Overview number-based OTR parameters



8.2. Parameter for the volume-based OTR

The predefined maximum volume-based OTR parameters are set by asset class, segment and account type:

Asset Class	Segment	Limit MM¹	Limit A¹	Limit P¹
Equities	Austrian Market	1.000.000	100.000	100.000
	Global Market	1.000.000	100.000	100.000
ETFs	-	1.000.000	100.000	100.000
Bonds	-	1.500.000	100.000	100.000
Certificates & Warrants	-	1.000.000	100.000	100.000
¹ MM = Market Maker A = Agent P = Proprietary				

Figure 30: Overview volume based OTR parameters

Compliance with OTR provisions needs to be achieved by members per day and per instrument and is monitored by Wiener Börse. A breach in a financial instrument occurs when at least one of the two OTRs exceeds the maximum permissible value (max OTR). In the event of a breach, Wiener Börse raises an "excess usage fee" from the affected trading member.

The OTR parameters are reviewed annually by the exchange operating company and – after clearance with the Austrian Financial Market Authority - adjusted if necessary. Any adaptation will be communicated and published in a timely manner.



9. Orders

An order is the instruction to buy or sell a certain amount of a specific instrument. Orders of all sizes may be traded through Xetra® T7 as the minimum trading lot has been defined as one for all segments except bonds. In bond trading, the minimum trading lot corresponds to the smallest tradable unit. The smallest tradable unit depends on the minimum denomination of the specific security (for example EUR 1,000).

9.1. Minimum Order Sizes

The minimum order size in Xetra® T7 for equities and Exchange Traded Funds can be found in the table below.

Minimum order sizes				
■ stocks	1			
■ participation certificates	1			
■ profit-sharing rights	1			
■ UCITS shares	1			
■ Exchange Traded Funds (ETFs)	1			

Figure 31: Minimum order sizes for equities and ETFs

The minimum order sizes in Xetra® T7 for bonds, certificates and warrants can be found in the table below. The smallest tradable unit is one share. The smallest tradable unit for bonds (percentage quotation) and certificates (percentage quotation) depends on the minimum denominations of the respective instrument (e.g. EUR 1,000; ATS 10,000).

Minimum order sizes				
■ government bonds	depending on the minimum denomination			
■ federal treasury bills	depending on the minimum denomination			
■ federal medium-term notes	depending on the minimum denomination			
government interest-only and principal-only strips	depending on the minimum denomination			
■ corporate bonds	depending on the minimum denomination			
■ bank bonds	depending on the minimum denomination			
certificates (unit quotation)	1 unit			
certificates (percentage quotation)	depending on the minimum denomination			
■ warrants	1 unit			

Figure 32: Minimum order sizes for bond, certificates and warrants

The possible tick sizes are described in the next section.



9.2. Tick Size

The tick size is the smallest possible price change (price interval) of an instrument.

9.2.1. Tick Size for equities and ETFs

The following table shows the predefined tick sizes for trading

- shares
- ETFs (having as sole underlying equities or a basket of equities) and
- depository receipts:

Price ranges	LB1	LB2	LB3	LB4	LB5	LB6
0 ≤ price < 0.1	0,0005	0,0002	0,0001	0,0001	0,0001	0,0001
0.1 ≤ price < 0.2	0,001	0,0005	0,0002	0,0001	0,0001	0,0001
0.2 ≤ price < 0.5	0,002	0,001	0,0005	0,0002	0,0001	0,0001
0.5 ≤ price < 1	0,005	0,002	0,001	0,0005	0,0002	0,0001
1 ≤ price < 2	0,01	0,005	0,002	0,001	0,0005	0,0002
2 ≤ price< 5	0,02	0,01	0,005	0,002	0,001	0,0005
5 ≤ price < 10	0,05	0,02	0,01	0,005	0,002	0,001
10 ≤ price < 20	0,1	0,05	0,02	0,01	0,005	0,002
20 ≤ price < 50	0,2	0,1	0,05	0,02	0,01	0,005
50 ≤ price < 100	0,5	0,2	0,1	0,05	0,02	0,01
100 ≤ price < 200	1	0,5	0,2	0,1	0,05	0,02
200 ≤ price < 500	2	1	0,5	0,2	0,1	0,05
500 ≤ price < 1.000	5	2	1	0,5	0,2	0,1
1.000 ≤ price < 2.000	10	5	2	1	0,5	0,2
2.000 ≤ price < 5.000	20	10	5	2	1	0,5
5.000 ≤ price< 10.000	50	20	10	5	2	1
10.000 ≤ price < 20.000	100	50	20	10	5	2
20.000 ≤ price < 50.000	200	100	50	20	10	5
50.000 ≤	500	200	100	50	20	10

¹ LB = Liquiditätsband

Figure 33: Tick size for equities and ETFs

Tick size applies based on the assigned band (Liquidity Band 1-6) and considering the price range

LB 1 = $0 \le \emptyset$ daily number of transactions < 10

LB 2 = 10 \leq Ø daily number of transactions \leq 80

LB 3 = $80 \le \emptyset$ daily number of transactions < 600

LB 4 = 4 600 ≤ Ø daily number of transactions < 2000

LB 5 = 2000 ≤ Ø daily number of transactions < 9000

LB 6 = 9000 \leq Ø daily number of transactions



9.2.2. Tick Size for bonds, certificates and warrants

The following table shows the predefined tick sizes for bonds, certificates and warrants:

Tick Sizes				
bonds (percentage quotation)				
■ certificates (percentage quotation)	0,01			
■ bonds (unit quotation)	Drive FUD 4 > 0.04			
certificates (unit quotation)	Price > EUR 1 → 0,01 Price ≤ EUR 1 → 0,001			
■ warrants	= 23. (

Figure 34: Tick size for bonds, certificates and warrants

9.3. Order Profiles

In Xetra® T7, different from trading methods, order profiles are provided. The respective order profiles specify which order types are offered per market segment and trading procedure.

9.3.1. Order-Profile in equity market

	equity market						
Trading procedure	Market Order	Limit Order	Stop Market Order	Stop Limit Order	Iceberg Order	Trailing Stop Order	One- cancels- the-other Order
СТ	Х	х	х	х	х	х	х
AU	Х	Х	Х	Х	-	1	-
CA	n.a.	n.a.	n.a.	n.a.	n.a.	n.a.	n.a.

Figure 35: Order profile for market segment equity market

9.3.2. Order-Profile in bond market

			bon	d market			
Trading procedure	Market Order	Limit Order	Stop Market Order	Stop Limit Order	Iceberg Order	Trailing Stop Order	One- cancels- the-other Order
СТ	х	х	х	х	-	-	-
AU	Х	Х	х	х	-	-	-
CA	Х	Х	Х	Х	-	1	-

Figure 36: Order profile for market segment bond market



9.3.3. Order-Profile in structured products

	structured products						
Trading procedure	Market Order	Limit Order	Stop Market Order	Stop Limit Order	Iceberg Order	Trailing Stop Order	One- cancels- the-other Order
СТ	Х	х	х	х	-	-	-
AU	Х	х	х	х	-	-	-
CA	х	х	х	х	-	-	-

Figure 37: Order profile for market segment structured products

9.4. Details about Order-Types

The following describes how the Stop Order works in the CT, AU and CA trading procedures as well as the Iceberg order.

9.4.1. Stop Order in Continuous Trading with Auctions and Auction

To support trading strategies, two different types of stop orders are available in **Xetra**® **T7**that are activated after a predefined price level (stop limit) is reached.

A Stop Market Order — When the stop limit is reached (or exceeded for stop buy orders or falls below it for stop sell orders), the stop order is automatically placed in the order book as a market order (In the case of a stop limit order a limit order) and may be executed immediately.

For entering stop orders, the following information must be observed.

If the instrument is in "Instrument State" "Continuous" and on the respective order book side (on which the stop order shall be placed) limit orders are in the orderbook, then the stop limit must be lower than the best (lowest) limit for this security when entering a stop loss order (sale). In the case of a stop buy order, the stop limit must be higher than the best (highest) limit for this instrument in the system.

If there are no limit orders on the respective order book side, the stop limit can be set for each value. If an instrument is in the "instrument state" "book" or in the call of a scheduled auction (Opening Auction, Intrady Auction and Closing Auction) and during an volatility interruption, no check is performed and the stop limit can be set at any value.



9.4.2. Stop Order in Continuous Auction

To support trading strategies, two different types of stop orders are available in Xetra® T7 that are activated after a predefined price level (stop limit) is reached.

A Stop Market Order — When the stop limit is reached (or exceeded for stop buy orders or falls below it for stop sell orders), the stop order is automatically placed in the order book as a market order (In the case of a stop limit order a limit order) and may be executed immediately.

For entering stop orders, the following information must be observed.

When entering a stop-loss order (sell), the stop limit should be lower than the last traded price for this security. For a stop buy order, the stop limit should be higher than the last traded price for this security.

9.4.3. Iceberg Order

With this order type (in Xetra® T7), the entry of an order volume with a precise definition of which part (peak size) of the total volume is to be visible in the order book is made possible.

This type of order permits the input of large order sizes into the order book during continuous trading without the market being given insight into the overall volume.




Figure 38: Iceberg Order

Wiener Börse determines the total volume of the order (minimum overall volume) as well as the minimum peak size for all visible parts of the order, whereby the last visible part of the order can also be smaller than the fixed minimum peak volume.

For instruments traded in Xetra[®] T7 trading procedure Continuous Trading the minimum peak size is EUR 1.000 and the minimum overall volume is EUR 10.000; furthermore the volume of the peak size must be at least 5 % of the overall volume.



10. Corporate actions - Treatment of orders

The handling of orders for corporate actions on Wiener Börse is described in this section. Please note that Trading Participants are informed in due time of any such actions and are responsible for the reentry of the orders.

10.1. Corporate actions in equity market

Wiener Börse proceeds as follows in the event of corporate actions (eg dividend payments):

	Corporate actions	
Action	Result	Orderbook deletion
 dividends subscription rights capital increases etc. 	cancellation of the order book on the day prior to the ex- day	yes

Figure 39: Handling of corporate actions in equity market

10.2. Corporate actions in bond market

Wiener Börse AG proceeds as follows in the event changes in terms of listed bonds:

	Corporate actions	
Action	Result	Orderbook deletion
■ Interest payment	No adjustments	no
Interest adjustment (Floater)	Trade suspension on Coupon-day	yes
■ Change in terms	Trade suspension on Coupon-day	yes
Difficulties issuer(eg repayment)	Trade suspension	yes
Amortisation by instalments	Trade suspension on instalment day	yes
■ Redemption	Last trading day 3 trading days prior to maturity date	yes

Figure 40: Handling of corporate actions in bond market



10.3. Corporate actions in structured products

Wiener Börse proceeds as follows in the event of corporate actions (eg dividend payments) for exchange traded funds (ETFs):

	Corporate actions	
Action	Result	Orderbook deletion
dividends etc.	cancellation of the order book on the day prior to the ex- day	yes

Figure 41: Handling of corporate actions in structured products

10.3.1. Knock Out

As soon as the underlying of the leverage certificate crosses the knock-out threshold, the member having applied must inform the exchange immediately.

After receiving the information, the instrument is suspended from trading. Due to the suspension of trading, all open orders in the trading system are automatically cancelled. The instrument remains suspended until the last day of trading (= the trading day after the day of the knock-out); it is not possible to enter orders.

The ISIN, the instrument's name, the time of the knock-out, the repurchase price, the last day of trading, the payout day and the point in time the instrument was suspended are disseminated via the news window of the trading system.

10.3.2. Sold Out

If the liquidity provider (issuer) has sold his entire available quantity of a structured product, it is "sold-out" and the liquidity provider can inform the stock exchange. The stock exchange then puts the instrument in the "Sold-Out" status. As a result, the issuer quote is deleted, while all orders in the order book remain active. In case of a sold-out situation, the next auction call phase will not be triggered if there are only buy market order or limit buy order in case of an executable orderbook situation against a liquidity provider quote in the orderbook. Furthermore, trading participants will be informed about the event with a message in the Xetra® T7 Newsboard.

For the duration of the sold-out, liquidity provider (issuer) can enter quotes only with a quantity on the buy side, while the amount on the sales side must be zero.

Once the liquidity provider (issuer) again has a sufficient amount, the "Sold-Out" status can be canceled by the stock exchange.



11. Handling of new issues and deletions

The following chapter describes the treatment of new issues and deletions.

11.1. Listing and Admission

In the case of new issues (equities, structured products or bonds), the Marketplace Department of the exchange operating company allocates the security to the corresponding instrument group. As of the time of the such allocation up until the first day of trading, the security is marked as being in the status "ADD". In this stage, orders cannot be entered for such securities.

11.2. Delistings and revocation of admissions

Upon the close of the last trading day, a security's status is to "Delete". All orders in this security are cancelled and new orders can no longer be entered. For reasons related to settlement procedures, the security remains in the system marked as "DEL" until the end of the following month (at the longest).

11.3. Subscription rights and new shares

Both subscription rights and new shares with their own ISIN are traded as independent instruments through Xetra® T7.



12. Mistrade Rules

Wiener Börse is entitled to cancel (reverse) trades that have been made due to an erroneously incorrectly entered order / quote in order to maintain fair and orderly market conditions.

In this context - depending on the market segment - defined procedures must be observed.

12.1. Mistrade rule in equity market

The exchange operating company has the right to suspend trades in shares on the Vienna MTF included in continuous trading and executed due to an incorrectly entered order (quote) if this is necessary to maintain fair and orderly market conditions when

- the price of a trade concluded based on an incorrectly entered order deviates substantially from the prevailing market price at the time the trade is executed, and
- the exchange member who made the mistake immediately raises the objection stating that it entered the order (quote) by mistake.

In this context, the following procedure is observed:

- The exchange member who has committed such an error must raise the objection to the erroneous order placement immediately but at the latest 90 minutes following the mistrade and before 5:40 p.m. on the respective trading day, informing the exchange operating company by phone and sending the objection by e-mail. The exchange operating company shall immediately announce this objection by displaying it in the trading system.
- The exchange operating company will request an exchange member who has assumed a market making obligation for the equity affected by the mistrade to state the last traded price in EUR at an liquid trading place for the time of conclusion of the trade.
- A substantial price deviation from usual market prices is assumed for the trade concluded when the deviation is greater than 3%.
- The reversal of a trade whose price deviates substantially from prevailing market prices is determined by the exchange operating company and the exchange members involved in the trade are immediately informed by the exchange operating company. The exchange operating company cancels the trades underlying the transaction thus determined.



12.2. Mistrade rule in bond market

The exchange operating company has the right to void trades in debt securities executed in the trading procedure continuous trading or continuous auction and which have been executed due to an incorrect order (quote) entered by mistake whenever such action is necessary to maintain fair and orderly market conditions; this occurs when

- the price of a trade concluded based on an incorrectly entered order deviates substantially from the prevailing market price at the time the trade is executed, and
- the exchange member who has made the mistake immediately raises the objection stating that it entered the order (quote) incorrectly.

In this context, the following procedure must be followed:

■ The exchange member who has committed such an error must raise the objection of erroneous order entry (mistrade) immediately but at the latest within one hour of the execution of the trade and in any case before 5.40 p.m. of the trading day concerned after informing the exchange operating company by telephone and sending the objection in writing by e-mail. The exchange operating company shall immediately announce this notification of a mistrade by displaying it in the trading system.

Immediately afterwards, the exchange operating company determines the prevailing market price by the following means:

- The exchange operating company will request the exchange members who have assumed market making obligations for the debt security affected by the mistrade and who were not involved in the transaction to state a theoretical price for the time of conclusion of the trade; the prevailing market price is derived from the arithmetic mean of these theoretical prices, with the highest and the lowest theoretical prices being left out of consideration.
- If the prevailing market price cannot be determined by the aforementioned procedure, the exchange operating company will request all market makers who trade in debt securities included in the trading procedure continuous trading and who were not involved in the transaction concerned to state a theoretical price for the time of the conclusion of the transaction; the arithmetic mean of these theoretical prices results in the prevailing market price.
- If the prevailing market price cannot be determined by the aforementioned procedure, the exchange operating company will request three exchange members who trade in debt securities included in the trading procedure continuous trading and who were not involved in the transaction concerned to state a theoretical price for the time of the conclusion of the transaction; the arithmetic mean of these theoretical prices results in the prevailing market price.



A substantial deviation from prevailing market prices shall be deemed given for a trade executed when one of the following deviations from prevailing markets prices is ascertained:

- in the case of a remaining time to maturity equal to or shorter than 2.5 years, the deviation is more than 75 basis points
- in the case of a remaining time to maturity greater than 2.5 years and shorter or equal to 6.5 years, the deviation is more than 100 basis points
- in the case of a remaining time to maturity greater than 6.5 years and shorter than 10.5 years, the deviation is more than 150 basis points
- in the case of a remaining time to maturity greater than 10.5 years, the deviation is more than 200 basis points

In the case of debt securities with variable interest, the remaining time to maturity will be determined in the period until the next interest rate adjustment date.

The suspension of a trade whose price deviates substantially from prevailing market prices is determined by the exchange operating company who then immediately notifies the exchange members who are party to the trade. The exchange operating company cancels the trades underlying the transaction thus determined.

12.3. Mistrade rule in structured products

In this market segment there are two different mistrade rules in place. One for Certificates and Warrants, and one for Exchange Traded Funds (ETFs).

12.3.1. Mistrade rule for certificates and warrants

The exchange operating company has the right to suspend trades in participation certificates, warrants included in the trading procedure continuous auction when these trades are based on orders (quotes) entered incorrectly by mistake, and the suspension is necessary to maintain fair and orderly market conditions when

- The price determined for a trade deviates substantially and obviously from prevailing market prices at the time the trade was concluded and
- either the market-making exchange member or an exchange member involved in the trade immediately raises this objection.



In this context, the following procedure is observed:

- The exchange member requesting the reversal of a trade must submit the objection in writing by e-mail to the exchange operating company immediately but at the latest one hour following the mistrade and before 5:40 p.m. on the respective trading day in the instrument concerned after announcing the transmission by telephone. The exchange operating company shall immediately announce this objection by displaying it in the trading system.
- After this notification, the exchange operating company shall immediately determine the prevailing market price by requesting the market-making exchange member for the instrument concerned to name a theoretical price based on recognized price models for the instrument concerned for the point in time of conclusion of the trade.
- A substantial deviation from prevailing market prices is said to be given for a trade concluded in the event that
 - the deviation is more than 10% in the case of a leverage certificate (knock out certificate) and warrants, or, if the trade is concluded at a price below EUR 1 and the deviation is greater than EUR 0.10 and
 - □ in the case of all other participation certificates, if the deviation is greater than 3%, or, if the trade is concluded at a price of below EUR 1 and the deviation is greater than EUR 0.03.
- The reversal of a trade whose price deviates substantially from prevailing market prices is determined by the exchange operating company; the exchange members who are party to the trade are immediately informed of this by the exchange operating company. The exchange operating company cancels the trades underlying the transaction thus determined.

12.3.2. Mistrade rule for Exchange Traded Funds (ETFs)

The exchange operating company has the right to void trades in investment funds that have been executed due to an order (quote) incorrectly entered by mistake if this serves to maintain fair and orderly market conditions when

- the price of the incorrectly entered order deviates substantially and obviously from the prevailing market price of the investment fund at the time the trade is concluded, and
- the exchange member who has made the mistake immediately raises the objection stating that it entered the order (quote) by mistake.



In this context, the following procedure is observed:

- The exchange member who has committed such an error must raise the objection to the erroneous order placement immediately but at the latest 90 minutes following the mistrade and before 5:40 p.m. on the respective trading day, informing the exchange operating company by phone and sending the objection by e-mail. The exchange operating company shall immediately announce this objection by displaying it in the trading system.
- The exchange operating company immediately after receiving the notification, calculates the prevailing market price of the investment fund at the time of trade conclusion by computing the indicative net asset value of the investment fund at the time of conclusion of the trade based on the erroneous order placement through a recognized data vendor. If no indicative net asset value is accessible, the last available net asset value is considered.
- A substantial price deviation from usual market prices is assumed for the trade concluded when the deviation is greater than 3 %.

The reversal of a trade whose price deviates substantially from prevailing market prices is determined by the exchange operating company and the exchange members involved in the trade are immediately informed by the exchange operating company. The exchange operating company cancels the trades underlying the transaction thus determined.



13. Emergency Procedure

The exchange operating company shall be authorized to interrupt trading for the purpose of fixing technical problems; trading shall be interrupted in any case under the following circumstances:

- If orderly trading is not possible due to technical problems in the central system;
- If participation in trading is restricted or hindered, especially due to technical disruptions for a critical number of exchange members; the critical number of members shall be deemed to have been reached if the members concerned jointly accounted for 50% of the trading volume in shares in the preceding calendar month.

The following emergency procedure was agreed with the trading participants:

Issue	Trading System	Settlement Price Auction	
Major problems int the trading system	Trading is interrupted (HALT)	Settlement day: auction will be postponed (if the remaining time allows)	
Problems on participants' side (trading volume* ≥ 50%)	Trading is interrupted (HALT)	Settlement day: auction will be postponed (if the remaining time allows)	
Problems on participants' side (trading volume* < 50%)	Remains open	Is held according to schedule	
* The trading volume according to the monthly Xetra®T7 member trading volume statistics of the previous month.			

Figure 42: Emergency procedure

13.1. Major problems in Xetra® T7

If central problems arise in the Xetra® T7, the following procedure should be followed:

- Trading on the cash market (Xetra® T7) will be interrupted until further notice → Market Halt
- All existing persistant orders in Xetra® T7 will remain in the orderbook
- All existing non-persistant orders/quotes in Xetra® T7 will be deleted automatically
- During the Market Halt existing orders/quotes may not be modified or deleted in Xetra® T7 and entry of new orders/quotes is not possible
- Market Maker obligations are suspended for the period.

13.2. Problems on participants side (trading volume* ≥ 50%)

- Trading on the cash market (Xetra® T7) will be interrupted until further notice → Market Halt
- All existing persistant orders in Xetra® T7 will remain in the orderbook
- All existing non-persistant orders/quotes in Xetra® T7 will be deleted automatically
- During the Market Halt existing orders/quotes may not be modified or deleted in Xetra® T7 and entry of new orders/quotes is not possible
- Market Maker obligations are suspended for the period of the Market Halt



13.3. Problems on participants side (trading volume* < 50%)

- Trading on the cash market (Xetra® T7) will NOT be interrupted
- The exchange operating company provides the service "on-behalf-of-trading" (OBOT) for trading participants affected by the technical problems

13.4. Restart of trading

- information in time about the restart of trading (Xetra® T7 newsboard)
- It is the exchange operating company's decision for which instruments trading will be restarted on the relevant trading day

13.5. On-behalf-of-Trading (OBOT)

- Will be provided by the exchange operating company up to the extent of its organisational capacity
- Trading participants may place/delete their orders via telephone (call functional Xetra® T7 Helpdesk all calls are tape recorded)
- OBOT-orders/deletions will be processed in the order of their arrival
- Trading participants are obliged to submit all OBOT-orders/deletions in writing, using and sending the signed prescribed standard forms to the functional Xetra® T7 Helpdesk immediately, at the latest at the close of trading



14. News & Xetra® T7 Newsboard

Important and relevant information for traders will be announced in the Xetra® T7 -newsboard and can be accessed there.

The Xetra® T7 -newsboard is available in real time both in the Xetra® T7 trading system and on the website of Wiener Boerse (https://www.wienerboerse.at/en/trading/xetra-newsboard/).

In case of emergencies and other extraordinary situations, information can also be provided via other

15. Contact

The Trading Helpdesk and the Technical Helpdesk of Wiener Boerse AG are available to all customers on all trading days from 8:00 to 18:00 CET.

- Trading Service Desk of Wiener Boerse (trading@wienerboerse.at / +43 1 53165 500)
- Technical Service Desk of Wiener Boerse (it_helpdesk@wienerboerse.at / +43 1 53165 170)
- Customer Technical Support of Deutsche Boerse AG (cts@deutsche-boerse.com)




Figure 43: Responsibilities for technical issues



Table of figures

Figure 1: Market segment equity market trading procedure CT	
Figure 2: Market segment bond market trading procedure CT	6
Figure 3: Market segment structured products trading procedure CT	6
Figure 4: Market segment equity market trading procedure AU	7
Figure 5: Market segment bond market trading procedure AU	7
Figure 6: Market segment structured products trading procedure AU	7
Figure 7: Market segment equity market trading procedure CA	
Figure 8: Market segment bond market trading procedure CA	7
Figure 9: Market segment structured products trading procedure CA	7
Figure 10: Xetra® T7 Market Groups for equity market	8
Figure 11: Xetra® T7 Market Groups for bond market	10
Figure 12: Xetra® T7 Market Groups für structured products	12
Figure 13: Product and Instrument States in trading procedure CT	13
Figure 14: Product and Instrument States in trading procedure AU	16
Figure 15: Product and Instrument States in trading procedure AU	17
Figure 16: Trading hours in market segment equity market	21
Figure 17: Trading hours in market segment bond market	22
Figure 18: Trading hours for certificates and warrants	
Figure 19: Trading hours for Exchange Traded Funds	
Figure 20: Bandwith of volatilty corridors for equity market and ETFs	28
Figure 21: Bandwith of volatilty corridors for bond market	28
Figure 22: Bandwith of volatilty corridors for strucutred products excl. ETFs	29
Figure 23: Duration of volatility interruptions in equity market	
Figure 24: Duration of volatility interruptions in bond market	30
Figure 25: Duration of volatility interruptions in structured products	31
Figure 26: Overview Pre-Trade Controls parameter	
Figure 27: Formula for the calculation of the number-based OTR	34
Figure 28: Formula for the calculation of the volume-based OTR	34
Figure 29: Overview number-based OTR parameters	
Figure 30: Overview volume based OTR parameters	
Figure 31: Minimum order sizes for equities and ETFs	
Figure 32: Minimum order sizes for bond, certificates and warrants	
Figure 33: Tick size for equities and ETFs	37
Figure 34: Tick size for bonds, certificates and warrants	38
Figure 35: Order profile for market segment equity market	38
Figure 36: Order profile for market segment bond market	38
Figure 37: Order profile for market segment structured products	39
Figure 38: Iceberg Order	40
Figure 39: Handling of corporate actions in equity market	
Figure 40: Handling of corporate actions in bond market	41
Figure 41: Handling of corporate actions in structured products	
Figure 42: Emergency procedure	
Figure 43: Responsibilities for technical issues	51



Disclaimer

The information in this document is provided exclusively for information purposes. It does not constitute any legal or investment advice. Wiener Börse AG does not assume any liability for the completeness or correctness of the information in this document. Therefore, no one should rely on the information contained herein. Wiener Börse AG does not assume liability for any damages that may arise due to actions taken on account of the use of this document.

Should parts or individual phrases in this disclaimer fail to comply with applicable law or no longer comply or fail to be fully in line with the law, the contents and the validity of the remaining parts of the document shall remain unaffected.